Colorado River Commission of Nevada Hydrology and Water Use Update

Warren Turkett

November 10, 2020



Summary

Lake Powell

- Water year¹ 2020 ended with 54% of average unregulated inflow.
- August through October were dry resulting in next years forecast to be below average.

Lake Mead

- Lake Mead is forecasted to maintain elevations through the end of calendar year 2021.
- Lower Basin conservation programs have conserved roughly 3.5 million af or about 40 addition feet in Lake Mead.

Nevada Water Supply

- Southern Nevada has 9 years of water supply banked.²
- In 2019, Southern Nevada used 22% less than its annual allocation.

Storage	Elevation (f)	% Capacity	Change since last year
Lake Mead	1,081.8	39 %	-0.9 ft
Lake Powell	3,591.6	45%	-21.3 ft

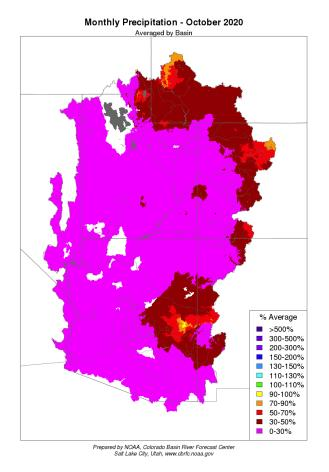
Data retrieved November 2, 2020

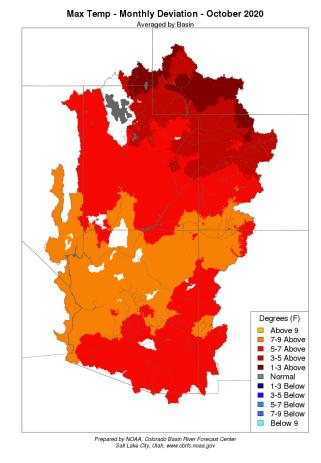
¹ Water year is defined as October through September.

² Based on historical Southern Nevada water use.

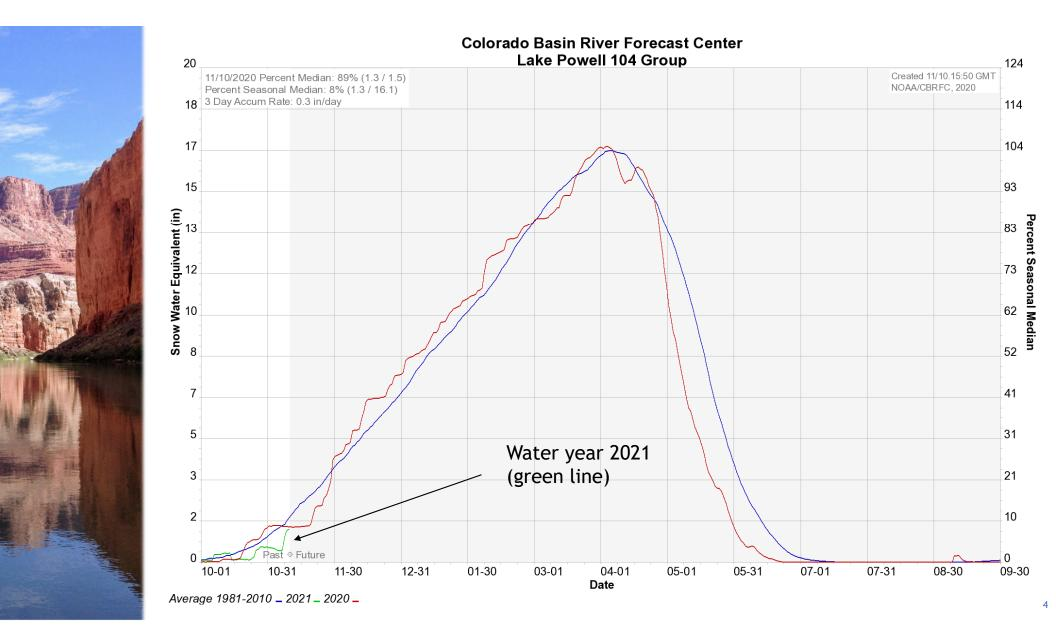


Precipitation and Temperature





Above Lake Powell October precipitation: 34% Above Lake Powell water year 2021 cumulative precipitation: 34%



Unregulated Inflow, Current and Projected Reservoir Status

Projected unregulated inflow to Lake Powe	ell Acre-Feet	% Average
Water Year 2021	6,791,000	63%
April thru July 2021	4,550,000	64%

	Current	Current Storage	Current	Projected Elevation on
Reservoir	Elevation	Acre-Feet	% Capacity	1/1/2022 ¹
Lake Mead	1,081.8	10,164,000	39 %	1,082.1
Lake Powell	3,591.6	10,970,000	45%	3,572.6

Data retrieved November 2, 2020

¹ Based on Reclamation's October 2020 24 Month Study Most Probable Inflow.

Water Use In Southern Nevada

Southern Nevada Water Use	2019 Actual Use in Acre-Feet
Nevada Annual Allocation	300,000
Diversion	472,314
Return Flows	238,318
Consumptive Use	233,996
Unused Allocation Available for Banking	66,004 (22%)

Southern Nevada Water Use	Diversions	Return Flows	Consumptive Use
January-September 2020	382,350	167,856	214,494
Banked Water (through end of 20		Acre-Feet	
Ground Water Recharge in So. New		358,315	
Banked in Lake Mead		785,913	
Banked in California and Arizona		944,071	
Total		2,088,299	

6

